## Flow Measurement SITRANS F C

## Flow sensor SITRANS FCS200

## Overview



SITRANS FCS200 (DN10, DN 15 and DN 25) is a Coriolis sensor specialized for accurate mass flow measurement of gases.

The sensor offers superior performance in terms of flow accuracy and turn down ratio. The ultra compact sensor design makes installation, replacement and commissioning very straight forward and easy.

## Benefits

- High accuracy gas measurement
- · Approved for use in hazardous area
- DN 10 and DN 15 is custody transfer approved, according to OIML R 139 (Compressed gaseous fuel measuring systems for vehicles). For custody transfer applications SIFLOW FC070 Ex CT must be used.
- Self-draining in vertical orientation
- Pt1000 temperature measurement for optimum accuracy
- SENSORPROM enabling true "plug & play"
- Rigid enclosure design reducing influence from pipeline vibration and thermal stress
- High-pressure measurement up to 350 bar (5076 psi)
- Ultra compact sensor design with space-saving split flow

## Application

SITRANS FCS200 is designed for measurement of gases and is suitable for use in the oil and gas industry:

- · Filling of gas bottles
- CNG dispensers
- Metering of general gas applications

### Design

SITRANS FCS200 is available in DN 10, DN 15 and DN 25.

The sensor consists of 2 parallel measuring pipes, welded directly onto a flow splitter at each end of the sensor to eliminate a direct coupling to the process connectors and significantly reduce effects from external vibrations. The flow-splitters are welded directly onto a rigid sensor housing which acts as a mechanical low pass filter.

The SITRANS FCS200 DN 10 and DN 15 wetted parts material is Hastelloy C22, and the DN 25 wetted parts material is AISI 316Ti/1.4571. The enclosure is made of stainless steel AISI 316L/1.4404 with a grade of encapsulation of IP67.

The two black rupture discs are designed to protect the enclosure from overpressure.

## Function

The flow measuring principle is based on the Coriolis effect. See "System information SITRANS F C".

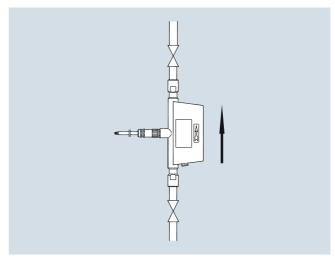
### Integration

The complete flowmeter consists of the sensor (SITRANS FCS200) and a transmitter SITRANS F C MASS 6000 or SIFLOW FC070. All communication options are available for MASS 6000.

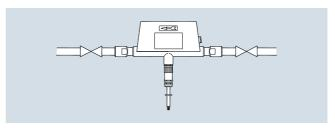
The sensor is shipped with a SENSORPROM memory unit containing all information about calibration data, device identity and factory pre-programming of transmitter settings.

### Installation guidelines

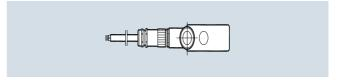
Siemens Flow Instruments recommends installing the sensor in one of the following ways:



Vertical orientation with an upwards flow



Horizontal installation, tubes up



Horizontal installation, tubes sideways

# **Flow Measurement**

SITRANS F C

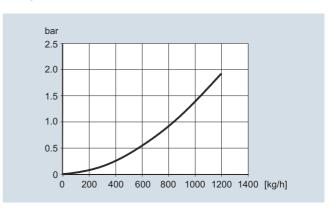
# Flow sensor SITRANS FCS200

Techr	nical	speci	tica	tions
-------	-------	-------	------	-------

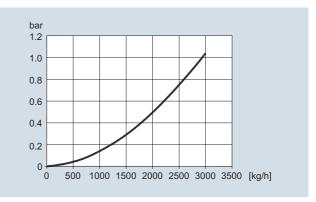
Sensor size	DN 10	DN 15	DN 25
Mass Flow			
Accuracy [% of rate]		± 0.5	
Repeatability [% of rate]		± 0.25	
Max. zero point error [kg/h (lb/h)]	0.25 (0.55)	1.2 (2.65)	3.0 (6.6)
Measuring range [kg/min (lb/min)]	0 42 (0 92.6)	0 200 (0 440.9)	0 500 (0 1102.3)
Process temperature	-40 +	125 °C (-40	+257 °F)
Ambient temperature	-40 +	-60 °C (-40	+140 °F)
Temperature error		0.5 °C (0.9 °F	)
Pressure [bar (psi)]	350 (5076)	350 (5076)	214 (3104)
Enclosure grade	IP6	6/IP67 (EN 60	529)
Material			
Measuring pipe	Hastelloy C22/2.4602	Hastelloy C22/2.4602	Stainless steel AISI 316L/1.4571
Splitter	Hastelloy C22/2.4602	Stainless steel AISI 316L/1.4571	Stainless steel AISI 316L/1.4571
Enclosure and connection (flanges)		Stainless stee	ı
Connection thread	1/4" NPT 1/2" NPT 1/2" VCO	1/2" NPT 3/4" NPT 1" NPT 3/4" VCO	1" NPT 1½" NPT 1" VCO
Weight approx.	2.8 kg (6.2 lb)	6.0 kg (13.2 lb)	11 kg (24.2 lb)
Ex approvals			
ATEX	II 1/2 G	Ex ia IIC T5/T	4 Ga/Gb
IECEx	Ex ia IIC T5/T4 Ga/Gb		
EAC Ex	0Ex ia IIC T4/T5 Gb		Gb
FM	Class I, Div 1, Groups A, B, C and D		
Custody transfer approvals			
DN 10/DN 15	OIML R 139 measuri	ny approval nr: - Compressed ng systems foi A and Canada 97-111A3	gaseous fuel vehicles

# Characteristic curves

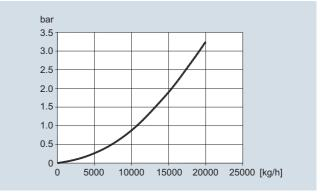
## DN 10



DN 15



DN 25



The pressure drop as a function of capacity for CNG with a pressure of 200 bar (2900 psi) and an ambient temperature of 20  $^{\circ}\text{C}$  (68  $^{\circ}\text{F}).$ 

# Flow Measurement SITRANS F C

# Flow sensor SITRANS FCS200

Selection and Ordering data	Art	icle	N	ο.		
SITRANS F C Flow sensors						
SITRANS FCS200 sensor, without heating 7	7 M	IE 4	5 (	0 0	-	
jacket					ij	F
Click on the Article No. for the online configuration in the PIA Life Cycle Portal.						
Sensor size and material						
DN 10, Hastelloy C22/2.4602 DN 15, Hastelloy C22/2.4602	2 D					
DN 13, Hastelloy C22/2.4002 DN 25, Stainless steel AISI 316Ti/1.4571	1 F					
Pressure						
PN 214 (DN 25)		K				
PN 350 (DN 10 and DN 15)		N				
Process connection/flange						
½"/VCO		7	1			
3/4"/VCO			2			
1"/VCO		7	3			
1/4"/NPT pipe thread		_	1			
½"/NPT pipe thread		8	2			
3/4"/NPT pipe thread		_	3			
1"/NPT pipe thread		_	4			
1½"/NPT pipe thread	-	č	5			
Configuration PTB custody transfer approval						
NTEP custody transfer approval				1 2		
Transmitter	-			Ē		
None					Α	
Cable						
No cable					Α	١
Calibration						
Standard calibration						1

No cable		Α	
Calibration Standard calibration		1	
Selection and Ordering data		Order	code
Additional information			
Please add "-Z" to Article No. and specify Orde code(s) and plain text.	er		
Pressure testing certificate PED: 2014/68/EU		C11	
Material certificate EN 10204-3.1		C12	
NDT-Penetrant inspection report ISO 3452		C13	
Factory certificate according to EN 10204 2.2		C14	
Factory certificate according to EN 10204 2.1		C15	
Tag name plate, stainless steel		Y17	

### Accessories

Description	Article No.		
Cable with multiple plug	5 m (16.4 ft)	FDK:083H3015	
Standard blue cable between SIFLOW FC070/MASS 6000 and FCS200, $5 \times 2 \times 0.34 \text{ mm}^2$ twisted and screened in pairs.	10 m (32.8 ft)	FDK:083H3016	
	25 m (82 ft)	FDK:083H3017	
	50 m (164 ft)	FDK:083H3018	
Temperature range -20 °C +110 °C	75 m (246 ft)	FDK:083H3054	
(-4 °F +230 °F)	150 m (492 ft)	FDK:083H3055	

# Operating instructions for SITRANS FCS200

Description	Article No.
• English	A5E02508199
German	A5E03082574

This device is shipped with a Quick Start guide and a CD containing further SITRANS F iterature.

All literature is available to download for free, in a range of languages, at www.siemens.com/processinstrumentation/documentation

## Spare parts

Description	Article No.
Multiple plug for cable mounting	FDK:083H5056
2 kB SENSORPROM unit (Sensor Serial No. and Article No. must be specified by ordering)	FDK:083H4410

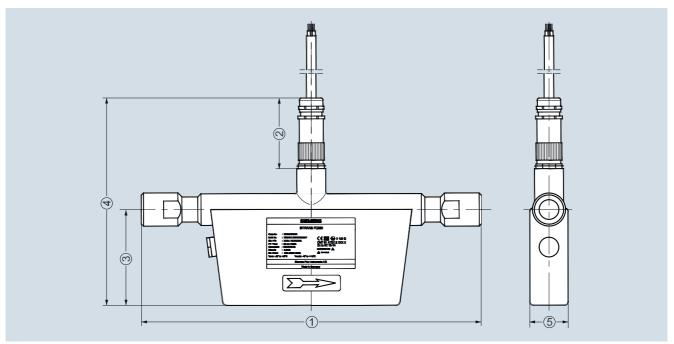
# **Flow Measurement**

SITRANS F C

# Flow sensor SITRANS FCS200

# Dimensional drawings

# SITRANS FCS200, DN 10 ... DN 15



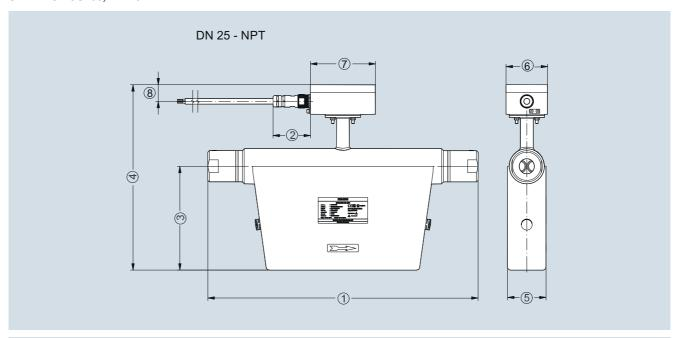
SITRANS FCS200, DN 10 ... DN 15, dimensions in mm (inch)

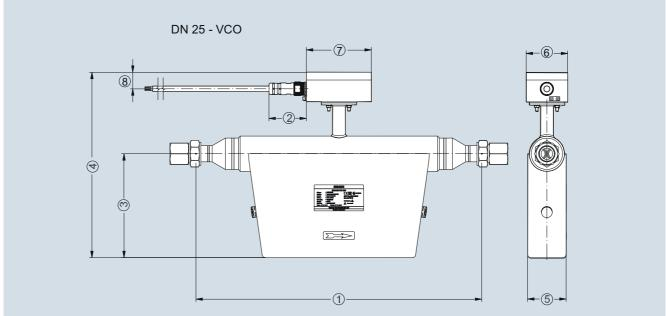
Position	DN 10 with NPT connectors mm (inch)	DN 10 with VCO connectors mm (inch)	DN 15 mm (inch)
(1)	350 (13.78)	330 (12.99)	450 (17.72)
(2)	72 (2.84)	72 (2.84)	72 (2.84)
(3)	100 (3.94)	100 (3.94)	148 (5.83)
(4)	204 (8.03)	204 (8.03)	253 (9.96)
(5)	40 (1.57)	40 (1.57)	48 (1.89)

# Flow Measurement SITRANS F C

# Flow sensor SITRANS FCS200

## SITRANS FCS200, DN 25





SITRANS FCS200, DN 25, dimensions in mm (inch)

Position	DN 25 with NPT connection			
	mm (inch)	mm (inch)		
(1)	520 (20.47)	550 (21.65)		
(2)	72 (2.84)	72 (2.84)		
(3)	200 (7.87)	200 (7.87)		
(4)	357 (14.77)	357 (14.77)		
(5)	74 (2.91)	74 (2.91)		
(6)	80 (3.15)	80 (3.15)		
(7)	125 (4.92)	125 (4.92)		
(8)	32 (1.26)	32 (1.26)		